

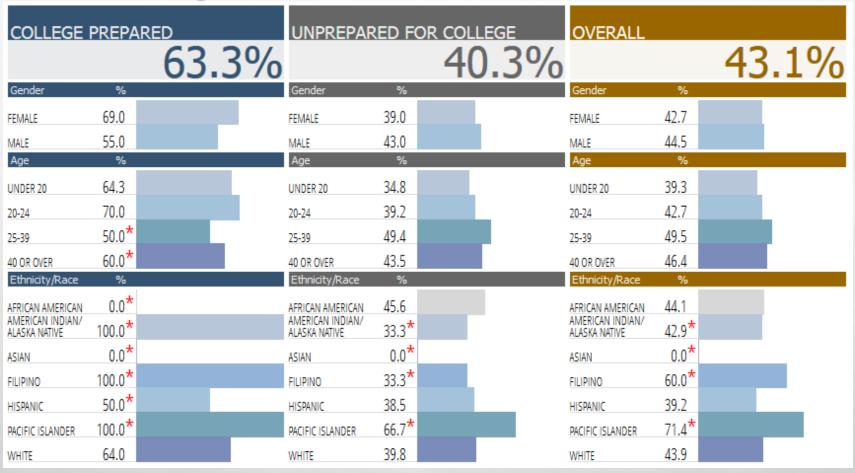
COLLEGE PROFILE

STUDENT INFORMATION			
Students			5,152
GENDER		ETHNICITY/RACE	
Female	58.0%	African American	15.4%
Male	41.3%	American Indian/Alaska Native	0.8%
Unknown	0.7%	Asian	2.2%
AGE		Filipino	1.5%
Less than 20 years old	22.7%	Hispanic	35.9%
20 to 24 years old	26.7%	Pacific Islander	0.9%
25 to 39 years old	35.6%	White	35.8%
40 or more years old	15.0%	Two or more Races	4.0%
Unknown	0.0%	Unknown	3.5%

OTHER INFORMATION			
Full Time Equivalent Students	2,479.9		
Credit Sections	1,048		
Non-Credit Sections	30		
Median Credit Section Size	17		
Percentage of Full-Time Faculty	31.6%		
Student Counseling Ratio	1,891:1		

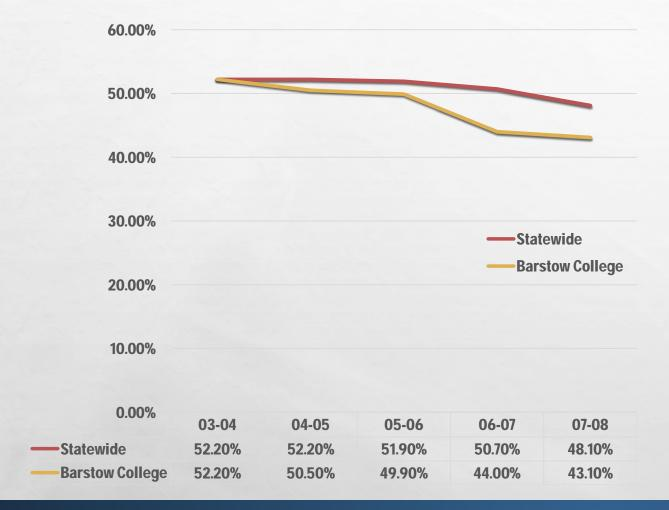
THE STUDENT POPULATION AND COURSE SECTIONS OFFERED DESCRIBED IN THE TABLES ARE BASED ON THE 2012-13 ACADEMIC YEAR. STUDENTS REPRESENTED DIFFER FROM THOSE INCLUDED FOR CALCULATION OF SCORECARD METRICS, WHICH ARE BASED ON FIRST-TIME STUDENTS ENROLLED IN 2007-08.

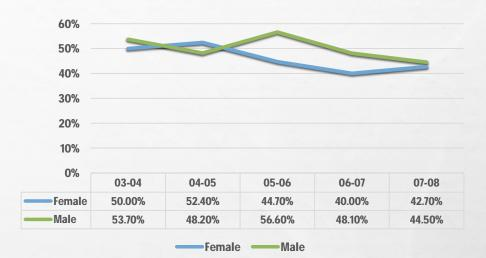
COMPLETION

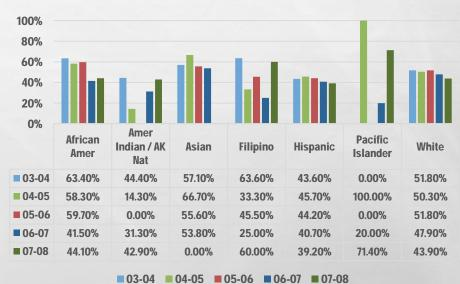


PERCENTAGE OF DEGREE, CERTIFICATE AND/OR TRANSFER-SEEKING STUDENTS STARTING FIRST TIME IN 2007-08 TRACKED FOR SIX YEARS THROUGH 2012-13 WHO COMPLETED A DEGREE, CERTIFICATE OR TRANSFER-RELATED OUTCOMES.

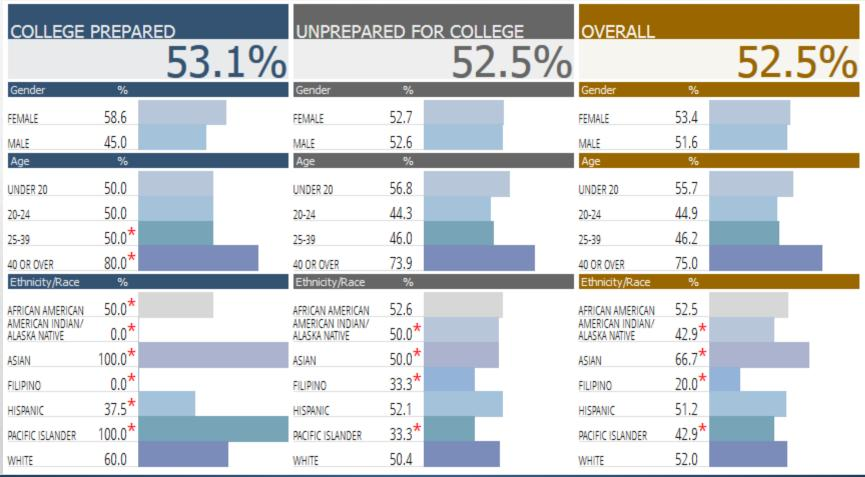
COMPLETION – 5 YEARS





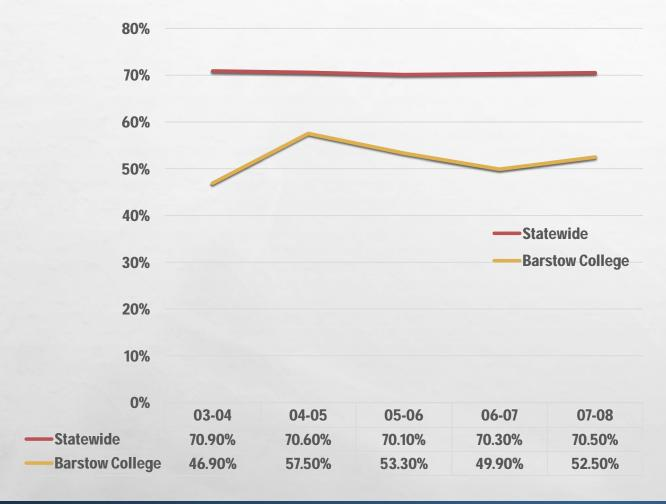


PERSISTENCE



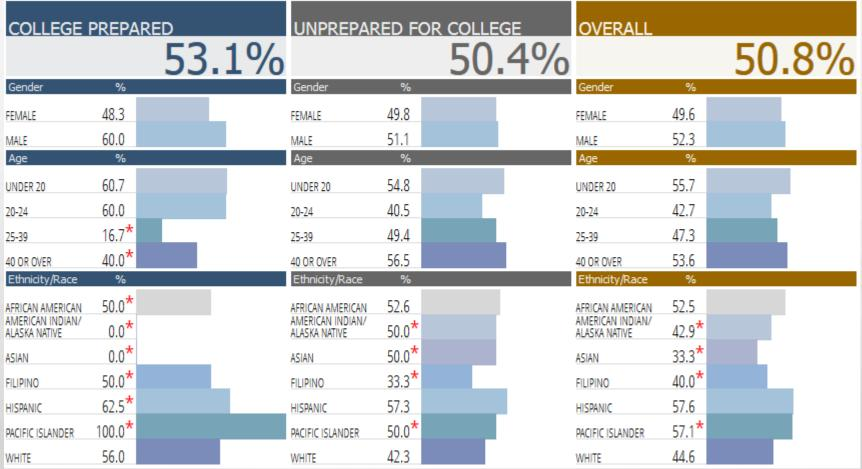
PERCENTAGE OF DEGREE, CERTIFICATE AND/OR TRANSFER-SEEKING STUDENTS STARTING FIRST TIME IN 2007-08 TRACKED FOR SIX YEARS THROUGH 2012-13 WHO ENROLLED IN THE FIRST THREE CONSECUTIVE TERMS.

PERSISTENCE – 5 YEARS



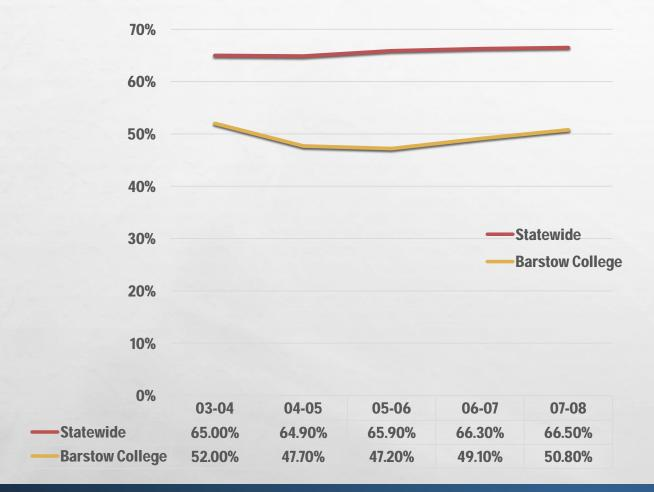


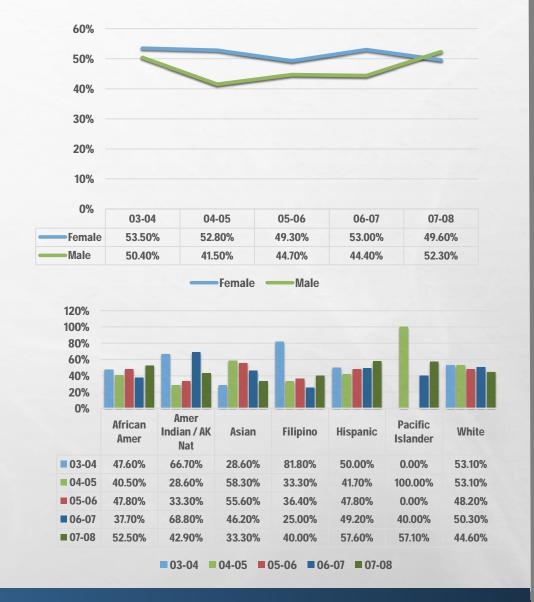
30-UNITS



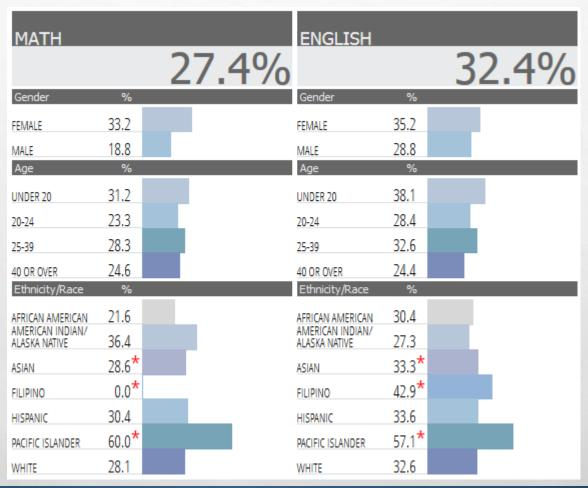
PERCENTAGE OF DEGREE, CERTIFICATE AND/OR TRANSFER-SEEKING STUDENTS STARTING FIRST TIME IN 2007-08 TRACKED FOR SIX YEARS THROUGH 2012-13 WHO ACHIEVED AT LEAST 30 UNITS.

30-UNITS - 5 YEARS



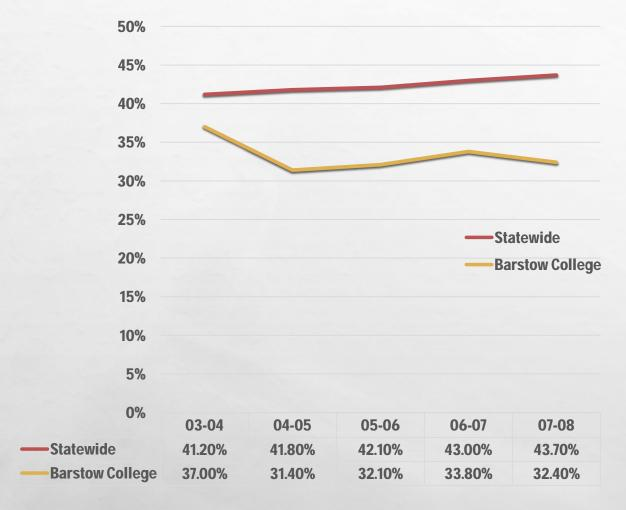


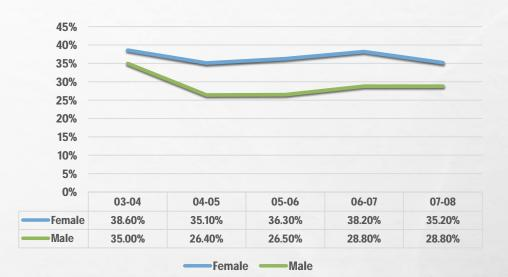
REMEDIAL

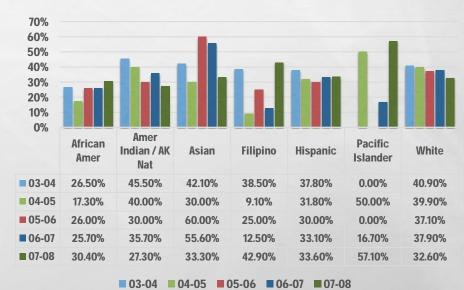


PERCENTAGE OF CREDIT STUDENTS TRACKED FOR SIX YEARS THROUGH 2012-13 WHO STARTED FIRST TIME IN 2007-08 BELOW TRANSFER LEVEL IN ENGLISH AND/OR MATHEMATICS, AND COMPLETED A COLLEGE-LEVEL COURSE IN THE SAME DISCIPLINE.

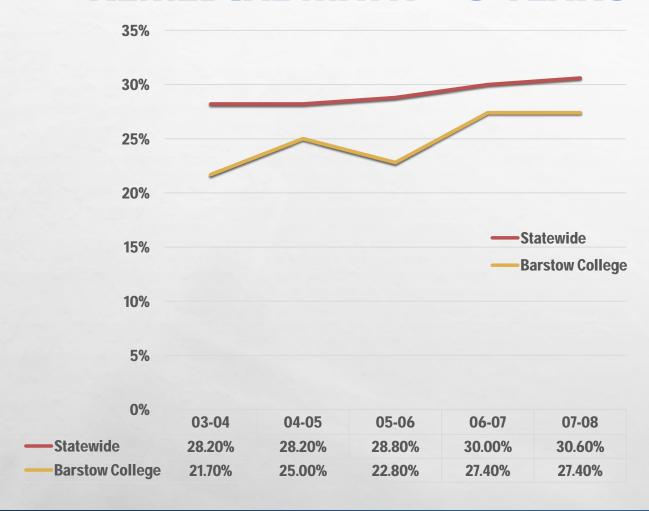
REMEDIAL ENGLISH – 5 YEARS

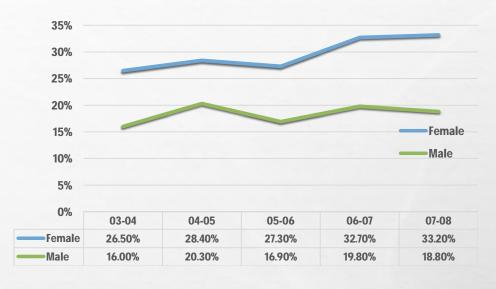


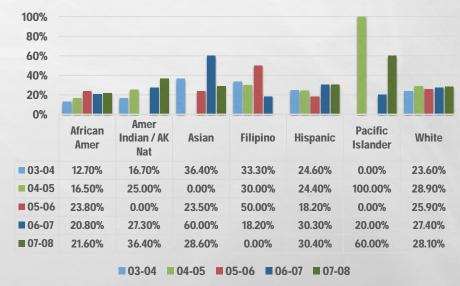




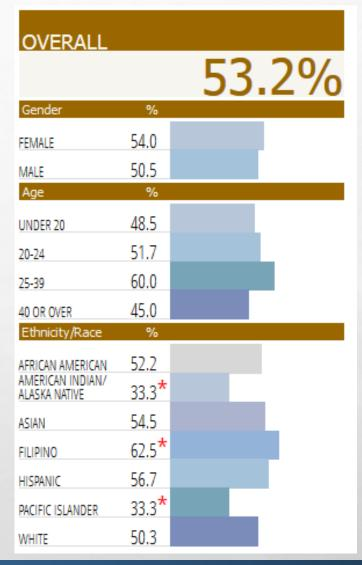
REMEDIAL MATH - 5 YEARS







CAREER TECHNICAL EDUCATION



PERCENTAGE OF STUDENTS TRACKED FOR SIX YEARS THROUGH 2012-13 WHO STARTED FIRST TIME IN 2007-08 AND COMPLETED MORE THAN EIGHT UNITS IN COURSES CLASSIFIED AS CAREER TECHNICAL EDUCATION (OR VOCATIONAL) IN A SINGLE DISCIPLINE AND COMPLETED A DEGREE, CERTIFICATE OR TRANSFERRED.